





NAS 2017

NATIONAL ACHIEVEMENT SURVEY

Class: 3, 5 and 8

District Report KAMAREDDY, TELANGANA



The National Achievement Survey (NAS) conducted throughout the country on November 13, 2017 for Classes 3, 5 and 8 in government and government aided schools. The survey tools used multiple test booklets with 45 questions in Classes III and V and 60 questions in Class VIII in Mathematics, Language, Sciences and Social Sciences. The competency based test questions developed reflected the Learning Outcomes developed by the NCERT which were recently incorporated in the RTE Act by the Government of India. Along with the test items, questionnaires pertaining to students, teachers and schools were also used.

The learning levels of 2.2 million students from 1,10,000 schools across 701 districts in all 36 States/UTs were assessed of which 3178 students and 173 schools are from Kamareddy district. The findings of the survey, will help to guide education policy, planning and implementation at national, state, district and classroom levels for improving learning levels of children and bringing about qualitative improvements.



EDUCATIONAL SURVEY DIVISION

राष्ट्रीय शैक्षिक अनुसंधान और प्रशिक्षण परिषद् National Council of Educational Research and Training Sri Aurobindo Marg, New Delhi - 110016







NATIONAL COUNCIL OF EDUCATIONAL RESEARCH AND TRAINING NATIONAL ACHIEVEMENT SURVEY - NAS



5.19

(Survey of Learning Outcomes)

District Report Card: 2017				
State: Telangana	District: Kamareddy			
Class: 3	Subject: EVS			
Schools: 61	Students: 848			

Participation/Coverage

Students

GENDER	Воу	S	Girls			
	Number	%	Number	%		
N, N	368	43.40	480	56.60		
AREA	Rur	al	Urban			
	Number	%	Number	%		

CATEGORY	SC		ST		OBC		GEN	
	Number	%	Number	%	Number	%	Number	%
	182	21.46	135	15.92	454	53.54	77	9.08

94.81

44

804

CWSN & 60 9	LD	VI	НІ	S&LD	ID	Oth
□	1	0	2	7	3	7

Management	Govern	ment	Government-aided		
German	Number	%	Number	%	
III III SCHOOL III III III III III III III III III	825	97.29	23	2.71	

	Average Performance of Students in EVS (%)									
Overall		ender	Aı	rea	Management		Management Social Group			
Overall	Male	Female	Rural	Urban	Govt.	Aided	sc	ST	ОВС	GEN
64.03	64.60	63.58	63.67	70.45	63.45	84.64	62.60	62.07	66.02	59.05

Learning Outcomes	Description	Average Performance(%)
E302	Identifies simple features (e.g. movement, at places found/ kept, eating habits, sounds) of animals and birds in the immediate surroundings.	49.06
E303	Identifies relationships with and among family members	52.20
E304	Identifies objects, signs (vessels, stoves, transport, means of communication, transport, signboards etc.), places (types of houses/shelters, bus stand, petrol pump etc.) activities (works people do, cooking processes, etc.) at home/school/neighborhoods	65.44
E305	Describes need of food for people of different age groups, animals/birds, availability of food and water and use of water at home and surroundings	69.40
E307	Groups objects, birds, animals, features, activities according to differences/similarities using different senses. (e.g. appearance/place of living/ food/ movement/ likes-dislikes/ any other features)	68.39
E309	Identifies directions, location of objects/places in simple maps using signs/symbols/verbally	68.04
E310	Guesses properties, estimates quantities of materials/activities in daily life and verifies using symbols/non-standard units	63.44
E311	Records observations, experiences, information on objects/activities/places visited in different ways and predicts patterns etc.	61.67
E313	Observes rules in games (local, indoor, outdoor)	34.39
E314	Voices opinion on good/bad touch , stereotypes for tasks/play/food in family w.r.t gender, misuse/wastage of food and water in family and school.	69.58

Range of Performance of Students who Answered Correctly									
Below	30%	30% - 50%		50% - 75%		50% - 75%		Above 75%	
Number	%	Number	%	Number	%	Number	%		
85	10.02	145	17.10	318	37.50	300	35.38		

- 1 Observes rules in games (local, indoor, outdoor) (34.39)
- 2 Identifies simple features (e.g. movement, at places found/ kept, eating habits, sounds) of animals and birds in the immediate surroundings. (49.06)
- 3 Identifies relationships with and among family members (52.20)
- 4 Records observations, experiences, information on objects/activities/places visited in different ways and predicts patterns etc. (61.67)
- 5 Guesses properties, estimates quantities of materials/activities in daily life and verifies using symbols/non-standard units (63.44)



NATIONAL COUNCIL OF EDUCATIONAL RESEARCH AND TRAINING NATIONAL ACHIEVEMENT SURVEY - NAS (Survey of Learning Outcomes)



District Report Card: 2017				
State: Telangana	District: Kamareddy			
Class: 3	Subject: Language			
Schools: 61	Students: 848			

Participation/Coverage

Students

GENDER	Воу	'S	Girls		
	Number	%	Number	%	
n n	368	43.40	480	56.60	
AREA	Rural		Urba	an	

AREA	Run	al	Urban		
	Number	%	Number	%	
	804	94.81	44	5.19	

CATEGORY	SC		S	Т	OE	OBC GEN		ΞN
000000000000000000000000000000000000000	Number	%	Number	%	Number	%	Number	%
	182	21.46	135	15.92	454	53.54	77	9.08

CWSN & 60 §	LD	VI	НІ	S&LD	ID	Oth
₽» ₫ †	1	0	2	7	3	7

Management	Govern	ment	Government-aided			
G G G G G G G G G G G G G G G G G G G	Number	% Number		%		
	825	97.29	23	2.71		

	Average Performance of Students in Language (%)										
Overall	Ge	nder	Ar	ea	Management			Social Group			
	Male	Female	Rural	Urban	Govt.	Aided	sc	ST	ОВС	GEN	
70.11	70.94	69.47	69.35	83.94	69.41	95.07	70.33	67.46	71.17	67.97	

Learning Outcomes	Description	Average Performance(%)
L304	Reads small texts with comprehension i.e., identifies main ideas, details, sequence and draws conclusions	70.57
L312	Reads printed scripts on the classroom walls: poems, posters, charts etc.	69.20

	Range of Performance of Students who Answered Correctly										
Below	low 30% 30°		50%	50% -	75%	Above 75%					
Number	%	Number	%	Number	%	Number	%				
42	4.95	112	13.21	298	35.14	396	46.70				

- 1 Reads printed scripts on the classroom walls: poems, posters, charts etc. (69.20)
- 2 Reads small texts with comprehension i.e., identifies main ideas, details, sequence and draws conclusions (70.57)



NATIONAL COUNCIL OF EDUCATIONAL RESEARCH AND TRAINING NATIONAL ACHIEVEMENT SURVEY - NAS



5.19

(Survey of Learning Outcomes)

Distric	District Report Card: 2017					
State: Telangana	District: Kamareddy					
Class: 3	Subject: Mathematics					
Schools: 61	Students: 848					

Participation/Coverage

Students

GENDER	Воу	S	Girls			
	Number	%	Number	%		
N N	368	480	56.60			
AREA	Rur	al	Urba	n		
	Number	%	Number %			

	C	SC ST OBC				G	GEN			
CATEGORY				•	0.			GEN		
00000 00000 00000	Number	%	Number	%	Number	%	Number	%		
	182	21.46	135	15.92	454	53.54	77	9.08		

94.81

44

804

cwsn & 60 9	LD	VI	НІ	S&LD	ID	Oth
₽ » ♣ 🛉	1	0	2	7	3	7

Management	Govern	ment	Government-aided			
German	Number	%	Number	%		
III III SCHOOL III III III III III III III III III	825	97.29	23	2.71		

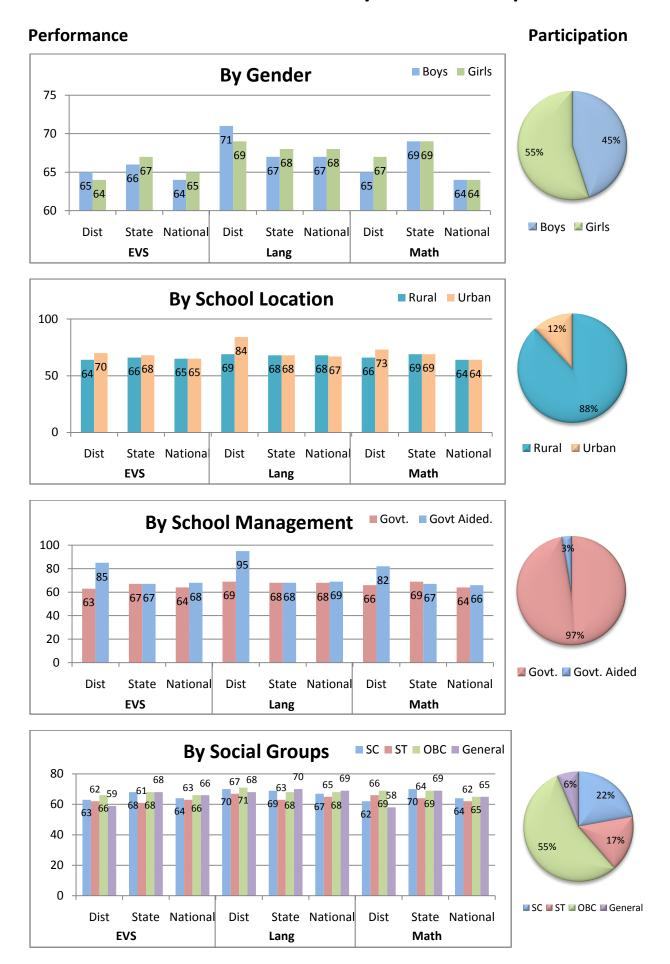
	Average Performance of Students in Mathematics (%)										
Overall	Ge	ender	Aı	rea	Manag	jement	Social Group				
	Male	Female	Rural	Urban	Govt.	Aided	sc	ST	ОВС	GEN	
66.26	65.25	67.03	65.89	73.03	65.82	82.03	62.27	65.93	69.28	58.44	

Learning Outcomes	Description	Average Performance(%)
M301	Reads and writes numbers up to 999 using place value	69.06
M302	Compares numbers up to 999 based on their place values	78.07
M303	Solves simple daily life problems using addition and subtraction of three digit numbers with and without regrouping	62.79
M304	Constructs and uses the multiplication facts (up till 10) in daily life situations	64.80
M305	Analyses and applies an appropriate number operation in the situation/ context	59.43
M306	Explains the meaning of division facts by equal grouping/sharing and finds it by repeated subtraction	68.75
M309	Identifies and makes 2D-shapes by paper folding, paper cutting on the dot grid, using straight lines etc.	78.62
M311	Fills a given region leaving no gaps using a tile of a given shape	44.52
M312	Estimates and measures length and distance using standard units like centimeters or meters & identifies relationships	38.54
M317	Reads the time correctly to the hour using a clock/watch	72.05
M318	Extends patterns in simple shapes and numbers	61.09
M319	Records data using tally marks, represents pictorially and draws conclusions	78.18

	Range of Performance of Students who Answered Correctly								
Below	30%	30% - 50%		50% - 75%		Above 75%			
Number	%	Number	%	Number	%	Number	%		
59	6.96	153	18.04	306	36.08	330	38.92		

- 1 Estimates and measures length and distance using standard units like centimeters or meters & identifies relationships (38.54)
- 2 Fills a given region leaving no gaps using a tile of a given shape (44.52)
- 3 Analyses and applies an appropriate number operation in the situation/ context (59.43)
- 4 Extends patterns in simple shapes and numbers (61.09)
- 5 Solves simple daily life problems using addition and subtraction of three digit numbers with and without regrouping (62.79)

Class 3 District Results by Student Groups





NATIONAL COUNCIL OF EDUCATIONAL RESEARCH AND TRAINING NATIONAL ACHIEVEMENT SURVEY - NAS (Survey of Learning Outcomes)



District Report Card: 2017					
State: Telangana District: Kamareddy					
Class: 5	Subject: EVS				
Schools: 61	Students: 980				

Participation/Coverage

Students

GENDER	Воу	S	Girls		
	Number	%	Number	%	
N N	521	53.16	459	46.84	

AREA	Rura	al	Urban		
	Number	%	Number	%	
	912	93.06	68	6.94	

CATEGORY	SC		ST		OBC		GEN	
	Number	%	Number	%	Number	%	Number	%
	214	21.84	148	15.10	579	59.08	39	3.98

CWSN & 60 9	LD	VI	НІ	S&LD	ID	Oth
₽	1	1	0	2	1	6

Management	Goverr	nment	Government-aided		
P C C C C C C C C C C C C C C C C C C C	Number	%	Number	%	
III III III III III III III III III II	980	100.00	0	0.00	

	Average Performance of Students in EVS (%)									
Overall	Gender		Area		Management		Social Group			
	Male	Female	Rural	Urban	Govt.	Aided	sc	ST	ОВС	GEN
50.83	53.28	48.05	51.27	44.90	50.83	0.00	46.64	50.27	52.23	55.21

Learning Outcomes	Description	Average Performance(%)			
E403	Identifies relationship with and among family members in extended family	50.09			
E410	Records observations/experiences/information for objects, activities, phenomena, places visited in different ways and predicts patterns and activities/ phenomena	60.49			
E501	Explains the super senses and unusual features (sight, smell, hear, sleep, sound, etc.) of animals and their responses to light, sound, food etc.	41.22			
E503	Describes the interdependence among animals, plants and humans	46.94			
E504	Explains the role and functions of different institutions in daily life (Bank, Panchayat, cooperatives, police station, etc.)	57.14			
E505	Establishes linkages among terrain, climate, resources (food, water, shelter, livelihood) and cultural life. (e.g. life in distant/difficult areas like hot/cold deserts)				
E506	Groups objects, materials, activities for features/properties such as shape, taste, color , texture, sound, traits etc.	39.07			
E507	Traces the changes in practices, customs, techniques of past and present through coins, paintings, monuments, museum etc. and interacting with elders	47.82			
E508	Guesses (properties, conditions of phenomena), estimates spatial quantities (distance, area, volume, weight etc.) and time in simple standard units and verifies using simple tools/set ups	50.06			
E509	Records observations/experiences/information in an organized manner (e.g.				
E510	Identifies signs, directions, location of different objects/landmarks of a locality /place visited in maps and predicts directions w.r.t. positions at different places for a location				
E512	Voices opinions on issues observed/experienced and relates practices /happenings to larger issues of society	56.07			
E513	Suggests ways for hygiene, health, managing waste, disaster/emergency situations and protecting/saving resources	57.07			

Range of Performance of Students who Answered Correctly								
Below	30%	30% - 50%		50% -	75%	Above 75%		
Number	%	Number	%	Number	%	Number	%	
226	23.06	278	28.37	294	30.00	182	18.57	

- 1 Establishes linkages among terrain, climate, resources (food, water, shelter, livelihood) and cultural life. (e.g. life in distant/difficult areas like hot/cold deserts) (33.77)
- 2 Groups objects, materials, activities for features/properties such as shape, taste, color , texture, sound, traits etc. (39.07)
- 3 Explains the super senses and unusual features (sight, smell, hear, sleep, sound, etc.) of animals and their responses to light, sound, food etc. (41.22)
- 4 Describes the interdependence among animals, plants and humans (46.94)
- 5 Traces the changes in practices, customs, techniques of past and present through coins, paintings, monuments, museum etc. and interacting with elders (47.82)



NATIONAL COUNCIL OF EDUCATIONAL RESEARCH AND TRAINING NATIONAL ACHIEVEMENT SURVEY - NAS (Survey of Learning Outcomes)



District Report Card: 2017					
State: Telangana District: Kamareddy					
Class: 5	Subject: Language				
Schools: 61	Students: 980				

Participation/Coverage

Students

GENDER	Воу	'S	Girls		
	Number	%	Number	%	
N N	521	53.16	459 46.84		
AREA	Rur	al	Urb	an	

AREA	Run	al	Urban		
	Number	%	Number	%	
	912	93.06	68	6.94	

CATEGORY	S	С	S	Т	OE	3C	GI	ΞN
	Number	%	Number	%	Number	%	Number	%
	214	21.84	148	15.10	579	59.08	39	3.98

CWSN ♣ 60 9	LD	VI	НІ	S&LD	ID	Oth
₽	1	1	0	2	1	6

Management	Goverr	nment	Government-aided		
Screen	Number	%	Number	%	
	980	100.00	0	0.00	

	Average Performance of Students in Language (%)									
Overall	Gender Area				Gender Area Management			Socia	l Group	
	Male	Female	Rural	Urban	Govt.	Aided	sc	ST	ОВС	GEN
53.86	55.16	52.37	53.76	55.10	53.86	0.00	50.97	48.47	55.91	59.66

Learning Outcomes	Description	Average Performance(%)
L504	Reads and comprehends independently storybooks, news items/ headlines, advertisements etc.	50.69
L508	Reads text with comprehension, locates details and sequence of events	55.44

	Range of Performance of Students who Answered Correctly										
Below 30% 30% - 50% 50% - 75% Above 75%					75%						
Number	%	Number	%	Number	%	Number	%				
155	15.82	291	29.69	359	36.63	175	17.86				

- 1 Reads and comprehends independently storybooks, news items/ headlines, advertisements etc. (50.69)
- 2 Reads text with comprehension, locates details and sequence of events (55.44)



NATIONAL COUNCIL OF EDUCATIONAL RESEARCH AND TRAINING NATIONAL ACHIEVEMENT SURVEY - NAS (Survey of Learning Outcomes)



Distri	District Report Card: 2017				
State: Telangana	District: Kamareddy				
Class: 5	Subject: Mathematics				
Schools: 61	Students: 980				

Participation/Coverage

Students

GENDER	Воу	'S	Girls		
	Number	%	Number	%	
N N	521	53.16	459	46.84	
	<u> </u>				

AREA	Rura	al	Urban		
	Number	%	Number	%	
	912	93.06	68	6.94	

CATEGORY	S	С	S	Т	OE	3C	GI	ΞN
	Number	%	Number	%	Number	%	Number	%
	214	21.84	148	15.10	579	59.08	39	3.98

CWSN & 60 §	LD	VI	НІ	S&LD	ID	Oth
₽» ₫ †	1	1	0	2	1	6

Management	Goverr	nment	Government-aided		
	Number	%	Number	%	
	980	100.00	0	0.00	

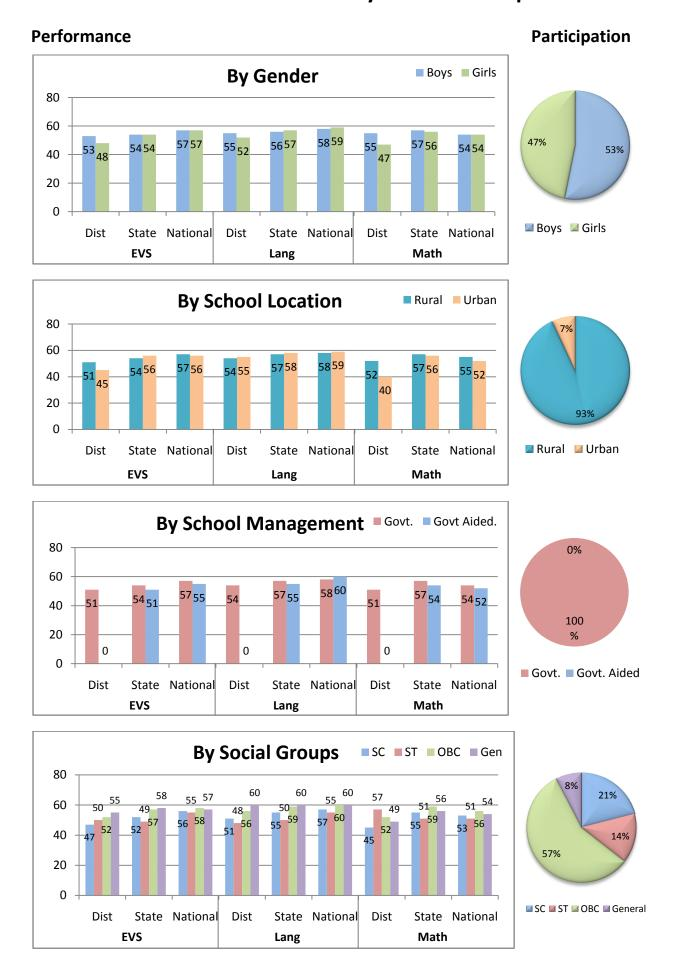
	Average Performance of Students in Mathematics (%)									
Overall	Gender Area				Manag	jement	Social Group			
	Male	Female	Rural	Urban	Govt.	Aided	sc	ST	ОВС	GEN
50.97	54.87	46.55	51.76	40.39	50.97	0.00	45.45	57.07	51.57	49.23

Learning Outcomes	Description	Average Performance(%)
M401	Applies operations of numbers in daily life situations	53.16
M412	Explores the area and perimeter of simple geometrical shapes (triangle, rectangle, square) in terms of given shape as a unit	43.71
M418	Calculates time intervals/duration of familiar daily life events by using forward or backward counting/addition and subtraction	62.60
M421	Represent the collected information in tables and bar graphs and draws inferences from these	61.63
M501	Reads and writes numbers bigger than 1000 being used in her/his surroundings	56.94
M504	Estimates sum, difference, product and quotient of numbers and verifies the same using different strategies like using standard algorithms or breaking a number and then using operation	47.44
M505	Finds the number corresponding to part of a collection	52.55
M506	Identifies and forms equivalent fractions of a given fraction	48.16
M508	Converts fractions into decimals and vice versa	50.77
M509	Classifies angles into right angle, acute angle, obtuse angle and represents the same by drawing and tracing	49.83
M512	Relates different commonly used larger and smaller units of length, weight and volume and converts larger units to smaller units and vice versa	52.56
M513	Estimates the volume of a solid body in known units.	45.47
M514	Applies the four fundamental arithmetic operations in solving problems involving money, length, mass, capacity and time intervals	41.82
M515	Identifies the pattern in triangular numbers and square number	47.35
M516	Collects data related to various daily life situations, represents it in tabular form and as bar graphs and interprets it	50.09

Range of Performance of Students who Answered Correctly										
Below 30% 30% - 50% 50% - 75% Above 75%							75%			
Number	%	Number	%	Number	Number	%				
224	224 22.86 284 28.98 293 29.90 179 18.27									

- 1 Applies the four fundamental arithmetic operations in solving problems involving money, length, mass, capacity and time intervals (41.82)
- 2 Explores the area and perimeter of simple geometrical shapes (triangle, rectangle, square) in terms of given shape as a unit (43.71)
- 3 Estimates the volume of a solid body in known units. (45.47)
- 4 Identifies the pattern in triangular numbers and square number (47.35)
- 5 Estimates sum, difference, product and quotient of numbers and verifies the same using different strategies like using standard algorithms or breaking a number and then using operation (47.44)

Class 5 District Results by Student Groups





NATIONAL COUNCIL OF EDUCATIONAL RESEARCH AND TRAINING NATIONAL ACHIEVEMENT SURVEY -NAS



(Survey of Learning Outcomes)

District R	eport Card: 2017
State: Telangana	District: KAMAREDDY
Class: 8	Subject: Language
Schools: 51	Students: 1350

Participation/Coverage

Students

GENDER	Воу	/S	Girls			
	Number	%	Number	%		
N II	639	47.33	711	52.67		

AREA	Rur	al	Urba	in
	Number	%	Number	%
	1277	94.59	73	5.41

CATEGORY	SC		ST		ОВС		GEN	
	Number	%	Number	%	Number	%	Number	%
	284	21.04	195	14.44	791	58.59	80	5.93

cwsn ♣ 60 \$	LD	VI	НІ	S&LD	ID	Oth
<u>∩</u>	3	2	2	1	3	0

MANAGEMENT	Govern	ment	Government-aided		
550001	Number	%	Number	%	
	1324	98.07	26	1.93	

	Average Performance of Students in Language (%)									
Overall	Gender Area				Mana	gement	Social Group			
	Male	Female	Rural	Urban	Govt.	Aided	sc	ST	ОВС	GEN
52.19	54.61	50.01	51.92	56.80	52.16	53.59	46.76	49.09	54.55	55.67

Learning Outcomes	Description	Average Performance(%)
L813	Read textual/non-textual materials with comprehension and identifies the details, characters, main idea and sequence of ideas and events while reading	52.19

Range of Performance of Students who Answered Correctly							
Below	30%	30% - 50%		50% - 75%		Above 75%	
Number	%	Number	%	Number	%	Number	%
241	17.85	397	29.41	501	37.11	211	15.63

Lowest Performing Learning Outcomes (LOs)

1 - Read textual/non-textual materials with comprehension and identifies the details, characters, main idea and sequence of ideas and events while reading (52.19)

CSWN: LD-Locomotor Disability; VI- Visual Impairment; HI- Hearing Impairment; S&LD- Speech and Language Disability; ID- Intellectual Disability; Oth- Other Disability.



NATIONAL COUNCIL OF EDUCATIONAL RESEARCH AND TRAINING NATIONAL ACHIEVEMENT SURVEY -NAS



(Survey of Learning Outcomes)

District Report Card: 2017					
State: Telangana	District: KAMAREDDY				
Class: 8	Subject: Mathematics				
Schools: 51	Students: 1350				

Participation/Coverage

Students

GENDER	Воу	/S	Girls		
	Number	%	Number	%	
N II	639	47.33	711	52.67	

AREA	Rur	al	Urban		
	Number	%	Number	%	
	1277	94.59	73	5.41	

CATEGORY	SC		ST		OBC		GEN	
	Number	%	Number	%	Number	%	Number	%
	284	21.04	195	14.44	791	58.59	80	5.93

CWSN & 60 P	LD	VI	НІ	S&LD	ID	Oth
	3	2	2	1	3	0

MANAGEMENT	Govern	ment	Government-aided		
SCHOOL	Number	%	Number	%	
	1324	98.07	26	1.93	

	Average Performance of Students in EVS (%)									
Overall	Gender		Area		Management		Social Group			
	Male	Female	Rural	Urban	Govt.	Aided	sc	ST	ОВС	GEN
41.17	44.52	38.15	39.96	62.28	41.37	30.51	38.19	37.30	43.64	36.67

Learning Outcomes	Description	Average Performance(%)			
M601	Solves problems involving large numbers by applying appropriate operations	45.94			
M606	Solves problems on daily life situations involving addition and subtraction of fractions / decimals	38.85			
M620	Finds out the perimeter and area of rectangular objects in the surroundings like floor of the class room, surfaces of a chalk box etc.	41.33			
M621	Arranges given/collected information in the form of table, pictograph and bar graph and interprets them	42.39			
M702	Interprets the division and multiplication of fractions	40.74			
M705	Solves problems related to daily life situations involving rational numbers	47.63			
M706	Uses exponential form of numbers to simplify problems involving multiplication and division of large numbers.	39.67			
M707	Adds/subracts algebraic expressions	46.96			
M710	M710 Solves problems related to conversion of percentage to fraction and decimal and vice versa				
M717	Finds out approximate area of closed shapes by using unit square grid/ graph sheet	38.26			
M719	Finds various representative values for simple data from her/his daily life contexts like mean, median and mode	49.56			
M721	Interprets data using bar graph such as consumption of electricity is more in winters than summer	53.79			
M801	Generalises properties of addition, subtraction, multiplication and division of rational numbers through patterns	36.55			
M802	Finds rational numbers between two given rational numbers	43.24			
M803	Proves divisibility rules of 2, 3,4, 5, 6, 9 and 11	46.23			
M804	Finds squares, cubes, square roots and cube roots of numbers using different methods.	41.16			
M808	M808 Use various algebric identities in solving problems of daily life.				
M812	M812 Verifies properties of parallelogram and establishes the relationship between them through reasoning				
M818	Finds surface area and volume of cuboidal and cylindrical object	32.69			
M819	Draws and interprets bar charts and pie charts	35.41			

Range of Performance of Students who Answered Correctly							
Below	30%	30% - 50%		50% - 75%		Above 75%	
Number	%	Number	%	Number	%	Number	%
537	39.78	394	29.19	287	21.26	132	9.78

Lowest Performing Learning Outcomes (LOs)

- 1. Solves problems related to conversion of percentage to fraction and decimal and vice versa (27.04)
- Verifies properties of parallelogram and establishes the relationship between them through reasoning (29)
 Finds surface area and volume of cuboidal and cylindrical object (32.69)
- 4. Draws and interprets bar charts and pie charts (35.41)
- 5. Generalises properties of addition, subtraction, multiplication and division of rational numbers through patterns (36.55)

CSWN: LD- Locomotor Disability; VI- Visual Impairment; HI- Hearing Impairment; **S&LD-** Speech and Language Disability; **ID-** Intellectual Disability; **Oth-** Other Disability.



NATIONAL COUNCIL OF EDUCATIONAL RESEARCH AND TRAINING NATIONAL ACHIEVEMENT SURVEY -NAS



(Survey of Learning Outcomes)

District Report Card: 2017					
State: Telangana	District: KAMAREDDY				
Class: 8	Subject: Science				
Schools: 51	Students: 1350				

Participation/Coverage

Students

GENDER	Воу	/S	Gir	s
	Number	%	Number	%
N II	639	47.33	711	52.67

AREA	Rur	al	Urban		
	Number	%	Number	%	
	1277	94.59	73	5.41	

CATEGORY	S	С	ST		OBC		GEN	
	Number	%	Number	%	Number	%	Number	%
	284	21.04	195	14.44	791	58.59	80	5.93

cwsn ♣ 60 \$	LD	VI	ні	S&LD	ID	Oth
<u> </u>	3	2	2	1	3	0

MANAGEMENT	Govern	ment	Governme	ent-aided
SCHOOL	Number	%	Number	%
	1324	98.07	26	1.93

	Average Performance of Students in Science (%)											
Overall					gement		Socia	al Grou	р			
	Male	Female	Rural	Urban	Govt.	Aided	sc	ST	ОВС	GEN		
40.16	42.51	38.05	40.31	37.63	40.44	26.15	37.54	39.11	41.68	37.08		

Learning Outcomes	Description	Average Performance(%)
SCI703	Classifies materials and organisms based on properties/characteristics	42.00
SCI704	Conducts simple investigation to seek answers to queries	21.48
SCI705	Relates processes and phenomenon with causes	48.45
SCI708	Measures and calculates e.g., temperature; pulse rate; speed of moving objects; time period of a simple pendulum, etc	38.37
SCI710	Plots and interprets graphs	34.86
SCI711	Constructs models using materials from surroundings and explains their working	40.77
SCI801	Differentiates materials, organism and processes	34.62
SCI804	Relates processes and phenomenon with causes	49.48
SCI805	Explains processes and phenomenon	40.74
SCI807	Measures angles of incidence and reflection, etc.	34.74
SCI811	Applies learning of scientific concepts in day-to-day life	45.35
SCI813	Makes efforts to protect environment	59.93

	Range of Performance of Students who Answered Correctly											
Below 30% 30% - 50%			50% -	75%	Above 75%							
Number	%	Number	%	Number	%	Number	%					
498 36.89 456 33.78 309 22.89 87 6.44												

Lowest Performing Learning Outcomes (LOs)

- 1. Conducts simple investigation to seek answers to gueries (21.48)
- 2. Differentiates materials, organism and processes (34.62)
- 3. Measures angles of incidence and reflection, etc. (34.74)
- 4. Plots and interprets graphs (34.86)
- 5. Measures and calculates e.g., temperature; pulse rate; speed of moving objects; time period of a simple pendulum, etc (38.37)



NATIONAL COUNCIL OF EDUCATIONAL RESEARCH AND TRAINING NATIONAL ACHIEVEMENT SURVEY -NAS



(Survey of Learning Outcomes)

District Report Card: 2017					
State: Telangana District: KAMAREDDY					
Class: 8	Subject: Social Science				
Schools: 51	Students: 1350				

Participation/Coverage

Students

GENDER	Воу	/S	Gir	ls
	Number	%	Number	%
N II	639	47.33	711	52.67

AREA	Rur	al	Urban		
	Number	%	Number	%	
	1277	94.59	73	5.41	

CATEGORY	S	С	ST		OBC		GEN	
	Number	%	Number	%	Number	%	Number	%
	284	21.04	195	14.44	791	58.59	80	5.93

CWSN ♣ 60 \$	LD	VI	НІ	S&LD	ID	Oth
	3	2	2	1	3	0

MANAGEMENT	Govern	ment	Government-aided		
SCHOOL IIII	Number	%	Number	%	
	1324	98.07	26	1.93	

Average Performance of Students in SST (%)										
Overall	Gender		Area		Management		Social Group			
• Torum	Male	Female	Rural	Urban	Govt.	Aided	sc	ST	ОВС	GEN
43.71	46.69	41.03	43.43	48.58	43.99	29.23	41.90	42.02	45.35	38.00

Learning Outcomes				
SST605	Identifies latitudes and longitudes, e.g., poles, equator, tropics, States/UTs of India and other neighbouring countries on globe and the world map	59.93		
SST610	Locates important historical sites, places on an outline map of India	21.84		
SST625	Describes the functioning of rural and urban local government bodies in sectors like health and education	23.18		
SST703	Explains preventive actions to be undertaken in the event of disasters	45.63		
SST704	Describes formation of landforms due to various factors	54.53		
SST722	Explains the significance of equality in democracy	36.93		
SST726	Describes the process of election to the legislative assembly	61.15		
SST731	Explains the functioning of media with appropriate examples from newspapers.	49.34		
SST733	Differentiates between different kinds of markets	54.23		
SST734	Traces how goods travel through various market places.	47.42		
SST802	Describes major crops, types of farming and agricultural practices in her/his own area/state	59.41		
SST805	Locates distribution of important minerals e.g. coal and mineral oil on the world map	44.31		
SST807	Justifies judicious use of natural resources	42.64		
SST809	Draws interrelationship between types of farming and development in different regions of the world	39.73		
SST810	Distinguishes the modern period from the medieval and the ancient periods through the use of sources	36.93		
SST815	Explains the origin, nature and spread of the revolt of 1857 and the lessons learned from it	40.42		
SST816	Analyses the decline of pre-existing urban centers and handicraft industries and the development of new urban centers and industries in India during the colonial period	39.19		
SST818	Analyses the issues related to caste, women, widow remarriage, child marriage, social reforms and the laws and policies of colonial administration towards these issues	37.04		
SST823	Applies the knowledge of the Fundamental Rights to find out about their violation, protection and promotion in a given situation	29.78		
SST827	Describes the process of making a law. (e.g. Domestic Violence Act, RTI Act, RTE Act)	40.27		
SST831	Identifies the role of Government in providing public facilities such as water, sanitation, road, electricity etc., and recognizes their availability	37.89		
SST833	Draws bar diagram to show population of different countries/India/states	57.16		

Range of Performance of Students who Answered Correctly							
Below	30%	30% - 50%		50% - 75%		Above 75%	
Number	%	Number	%	Number	%	Number	%
430	31.85	423	31.33	372	27.56	125	9.26

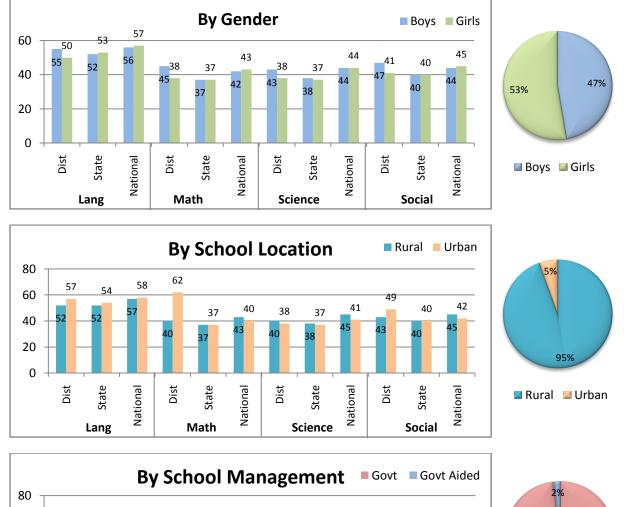
Lowest Performing Learning Outcomes (LOs)

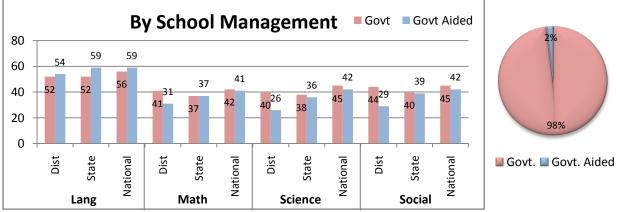
- 1. Locates important historical sites, places on an outline map of India (21.84)
- 2. Describes the functioning of rural and urban local government bodies in sectors like health and education (23.18)
- 3. Applies the knowledge of the Fundamental Rights to find out about their violation, protection and promotion in a given situation (29.78)
- 4. Explains the significance of equality in democracy (36.93)
- 5. Distinguishes the modern period from the medieval and the ancient periods through the use of sources (36.93)

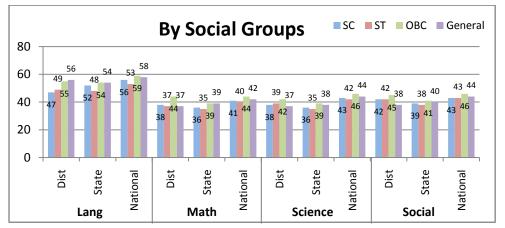
CSWN: LD- Locomotor Disability; VI- Visual Impairment; HI- Hearing Impairment; S&LD- Speech and Language Disability; ID- Intellectual Disability; Oth- Other Disability.

Class 8 District Results by Student Groups



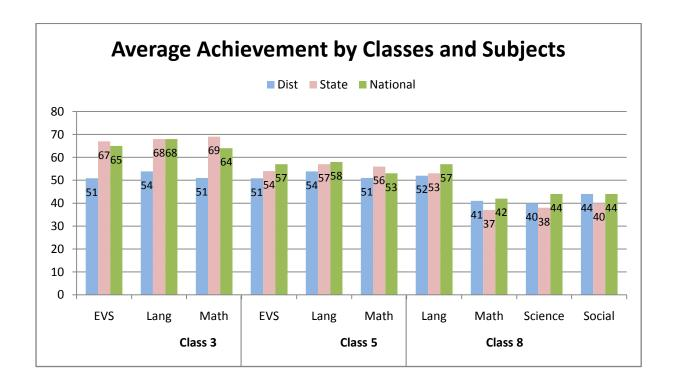


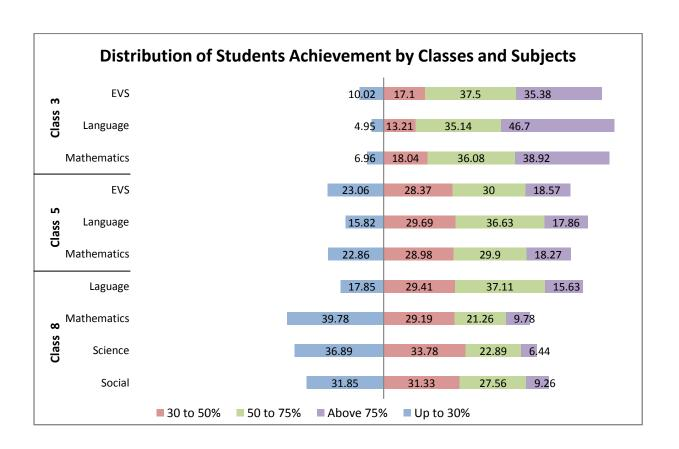






KAMAREDDY





By Gender

In our district, we stood first in

Class 3: EVS & Language

Class 5: EVS, Language & Math

Class 8: Language, Math,

Science & Social

In our district, we stood first in

Class 3: Math

Class 5:

Class 8:



By School Location



Performed better in

Class 3:

Class 5: EVS & Math Class 8: Science



Performed better in

Class 3: EVS, Language & Math

Class 5: Language

Class 8: Language, Math & Social

By School Management



Performed better in

Class 3:

Class 5: EVS, Language & Math Class 8: Math, Science & Social




Performed better in

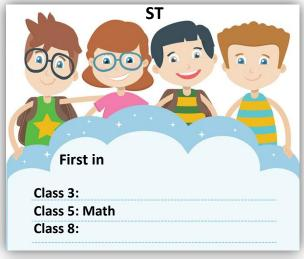
Class 3: EVS, Language & Math

Class 5:

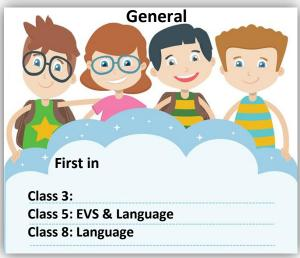
Class 8: Language

By Social Groups









Learning Outcomes on Which Performance was Below 50% Indicating Need to Strengthen Teachers

KAMAREDDY

Class	Subject	Learning Outcome					
Class 3	Language	Nil					
	EVS	E302, E313					
	Mathematics	M311, M312					
Class 5	Language	Nil					
	EVS	E501, E503, E505, E506, E507					
	Mathematics	M412, M504, M506, M509, M513, M514, M515					
Class 8	Language	Nil					
	Mathematics	M601, M606, M620, M621, M705, M706, M707, M710, M717, M719, M801, M802, M803, M804, M808, M812, M818, M819					
	Science	SCI703, SCI704, SCI705, SCI708, SCI710, SCI711, SCI801, SCI804, SCI805, SCI807, SCI811					
	Social Studies	SST610, SST625, SST703, SST722, SST731, SST734, SST805, SST807, SST809, SST810, SST815, SST816, SST818, SST823, SST827, SST831					